Specification

Model		TH-50BT300ER	TH-42BT300ER
Display	Screen Size	50-inch (1,268 mm)	42-inch (1,057 mm)
	Aspect Ratio	16:9	16:9
	Effective Display Area (W x H)	1,105 x 622 mm	921 x 518 mm
	Resolution (H x V)	1,920 x 1,080 pixels	1,920 x 1,080 pixels
	Pixel Pitch (H x V)	0.576 x 0.576 mm	0.480 x 0.480 mm
	Contrast Ratio*1	5,000,000:1	5,000,000:1
	Gradation	12,288 steps (equivalent)	12,288 steps (equivalent)
	Full HD Moving Picture Resolution Speed	1,200 pixel per second	1,200 pixel per second
	Moving Picture Resolution	1,080 lines	1,080 lines
	Panel Life*2	Approx. 100,000 hours	Approx. 100,000 hours
	FULL HD 3D*3	FULL HD 3D Ready	FULL HD 3D Ready
Connection Terminal	VIDEO IN/AUDIO IN (L/R)	BNC x 1/RCA pin Jack x 1 set	BNC x 1/RCA pin Jack x 1 set
	COMPONENT/RGB IN/AUDIO IN (L/R)	BNC x 3/RCA pin Jack x 1 set	BNC x 3/RCA pin Jack x 1 set
	HDMIIN	HDMI TYPE A x 1	HDMITYPE A x 1
	DVI-D IN/AUDIO IN (L/R)	DVI-D 24-pin x 1/M3 Jack x 1 (Common terminal with PC IN)	DVI-D 24-pin x 1/M3 Jack x 1 (Common terminal with PC IN)
	PC IN/AUDIO IN (L/R)	D-Sub 15-pin x 1/M3 Jack x 1 (Common terminal with DVI-D IN)	D-Sub 15-pin x 1 /M3 Jack x 1 (Common terminal with DVI-D IN
Control Terminal	LAN	RJ45 10BASE-T/100BASE-TX, Compatible with PJLink™	RJ45 10BASE-T/100BASE-TX, Compatible with PJLink™
	Serial	D-Sub 9-pin x 1 (EXTERNAL CONTROL TERMINAL), RS-232C Compatible	D-Sub 9-pin x 1 (EXTERNAL CONTROL TERMINAL), RS-232C Compatible
	3D Shutter Out	M3 Jack x 1 (For 3D IR Transmitter)	M3 Jack x 1 (For 3D IR Transmitter)
	DC 8V Out for 3D IR Transmitter	Centre Plus for EIAJ 4 mm Plug	Centre Plus for EIAJ 4 mm Plug
Function Slot	SLOT2.0	Yes	Yes
Electrical	Power Requirements	220-240 V AC, 50/60 Hz	220-240 V AC, 50/60 Hz
	Power Consumption	390 W	305 W
	On Mode Average Power Consumption*4	Approx. 200 W	Approx. 165 W
	Power off Condition	0.3 W	0.3 W
	Stand-by Condition	Save ON 0.5 W, Save OFF 0.8 W	Save ON 0.5 W, Save OFF 0.8 W
Sound	Speaker Out	6 Ω, 16 W [8 W + 8 W] (10 % THD)	6 Ω, 16 W [8 W + 8 W] (10 % THD)
Mechanical	Dimensions (W x H x D)	1,210 x 724 x 89 mm	1,020 x 610 x 89 mm
	Weight (Approx.)	34 kg	26 kg
	Cabinet Colour	Black	Black
Operating Environment	Temperature	0 to 40 °C	0 to 40 °C
	Humidity (Non Condensation)	20 % to 80 %	20 % to 80 %
	Altitude	0 to 2,800 m	0 to 2,800 m

^{*1:} The dark-room contrast ratio of the panel unit that can be displayed simultaneously on the same screen. Measured in "Dynamic" picture mode using a white signal in a 4% window.

Options

3D-compatible Dual HD-SDI Terminal Board

TY-FB30DHD3D



3D-compatible Dual DVI-D Terminal Board DVI-D Terminal Board

TY-FB30DD3D



HD-SDI Terminal Board TY-FB9HD



HD-SDI Terminal Board with Audio



Dual HDMI Terminal Board

BNC Dual Video Terminal Board

TY-FB10HMD

TY-FB9BD

TY-FB11DHD

TY-FB11DD

Dual Link HD-SDI Terminal Board

Wall-hanging Bracket (Vertical)

TY-WK42PV20

Pedestal

TY-ST20-K



Wall-hanging Bracket (Angled)

TY-WK42PR20

TY-TB10AV

Ceiling-hanging Bracket TY-CE42PS20

TY-SP50P8W-K

Detachable Stereo Speakers

Mobile Stand

TY-TS58PF20

TY-SP42P8W-K

AV Terminal Board

3D IR Transmitter TY-3D30TRW



• Various terminal boards and 3D Eyewear are also available.

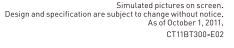
Panasonic ideas for life

Full-HD Plasma Monitors 50-inch TH-50BT300ER 42-inch TH-42BT300ER

2D/3D Broadcast and Post-production Reference Monitors with faithful colour reproduction, expression and image quality for demanding image production workflows.

















^{*2:} Guideline operating hours before the panel brightness is reduced to half when the panel is used to display motion pictures in the Standard mode. Afterimages (burned-in images) and malfunctions are not taken into consideration. *3: An optional 3D IR Transmitter and 3D Eyewear are required for viewing 3D images. *4: Based on IEC 62087 Ed.2 measurement method.

2D/3D Broadcast and Post-production Monitors that Support a Wide Range of Applications, from Post-Production to Cinema CG

The TH-50BT300ER and TH-42BT300ER offer the faithful colours, excellent moving picture resolution and wide-angle viewing that come from the self illuminating plasma displays. The BT300 Series further enhance tonal expression by doubling* dark gradation over conventional models and include.

* Compared with the PF20 Series



High-Quality Moving Picture Display Performance — Optimal for Post-Production Applications

Faithful Colour Reproduction with the High-Performance Professional-Grade Engine

The professional-grade engine features 10-bit processing with YUV 4:4:4 for each channel. By faithfully reproducing all of the colour and luminance signals output by image sources, it produces smooth, vibrant colours across the entire screen.

Bi-level Drive Technology* Smoothly Displays Dark Areas

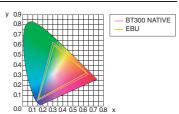
Improving the luminous efficiency of the panel has achieved steady illumination even with a small electrical discharge. By reducing the minimum unit of brightness per flash by 1/2 compared to previous panels, this makes it possible to display finer gradation steps. Smoother tonal expression is gained in dark areas thanks to a total of 12,288 steps, twice the number of our conventional models (compared with the PF20 Series).

*Valid for Cinema mode and Monitor mode.

The Wide Colour Gamut Panel Reproduces

Colours That Professional Applications Demand

The BT300 Series offers superb images with stunning colours for displaying materials in all their natural beauty. Six modes are provided, including the colour gamut modes for broadcasting and post-production use including (SMPTE-C/EBU/BT.709) and Digital Cinema Colour and Native. Custoum mode allows you to set the hue for each RGB colour while viewing a simplified chroma diagram.



Superb Moving Picture Resolution

The BT300 Series provides a motion-image performance that is 1.5 times*1 that of conventional models. The Full-HD moving picture resolution speed index is 1,200 pps*2 (1,080 lines of moving picture resolution*3). This treats viewers to steady, blur-free, fast-moving images such as in sports scenes and action films.







*1: Comparing previous models (the PE20 Series) in the same-size.

*2: This is a new motion-image performance index that was announced by the Advanced PDP Display Development Centre Corporation (APDC) on January 27, 2011, as an advanced version of the convention moving-picture resolution index. It expresses the ability to display motion images in Full-HD resolution based on the speed at which an image moves (the number of pixels that move per second).

*3: According to the method for measuring moving-picture resolution to indicate motion-image display

performance that was developed by the Advanced PDP Development Centre Corporation (APDC). With Moving

Versatile Display Functions

Meet Professional Needs

Various Marker Functions

A variety of markers can be used when editing images. The BT300 Series has markers that can be used for both 16:9 and 4:3 modes. And multiple markers can be displayed simultaneously.

Aspect Marker

Confirm the angle of view with the 4:3, 13:9, 14:9. VISTA marker, and CNSCO marker.



Safe Area Marker (16:9/4:3)

Select the user area marker from 80 % to 100 % in 1 % increments. During 16:9 mode. vou can also laver and display the 4:3 area



Centre Marker (16:9/4:3)

The centre marker can be displayed together with another marker. It can also be displayed together with the area marker.



Crosshatch Grid

Display a grid within the screen for easy horizontal and vertical alignment.



* Vertical lines are displayed as perceived on 3%

Gamma Settings

When used as a broadcast monitor, the standardised gamma characteristics can be reproduced. Select from γ1.0,* γ2.2, γ2.35, γ2.4,

* When 2K1K signals are received with the Dual Link HD-SDI Terminal Board or Dual HD-SDI Terminal Board for 3D.

Colour Temperature Settings

Select from 9300K, D65, approx 6,100K, approx 5.600K, approx 3.200K (compatible with tungsten lighting for on-camera use), 11300K.

Wave Form Monitor

This function displays the waveform for the brightness and colour levels of input signals from other video devices, for easy monitoring

■ Single Line Scan Mode



that is input at any desired line

■ Full Scan Mode

the entire screen

HV Delay Display

This function delays the synchronisation signals for horizontal and vertical positioning to display the image blanking intervals









^{*} During component/RGB/PC [video format], SDI input signal

Other Features

Blue-Only Mode Monochrome

R/G/B Cut-off LAN Control


HV Delay

Displays both the horizontal

and vertical blanking intervals.

SLOT2.0 Compatibility **Enhances Expandability**

The SLOT2.0 function slot greatly expands the display's range of applications. It also enables the addition of an optional HD-SDI or Dual Link HD-SDI function board.



Special Functions for Professional **3D Video Production**

Clear 3D Images with Virtually No Double Images

Pursuit of even faster panel response in the BT300 Series plasma displays led to phosphor improvements and original lighting controls that deliver clear 3D $\,$ images with virtually no double images (crosstalk).



Blurred 3D image



(Panel with ultra-high speed drive) Crisp 3D image

Four 3D Image Inputs Supported

The BT300 Series is compatible with Frame Packing, Simultaneous, Side-by-Side and Top-and-Bottom methods.

■ 3D Input Format



Side by Side



SLOT 2.0

New Function Boards Support Simultaneous 3D Image Input

3D-Compatible Dual HD-SDI Terminal Board: TY-FB30DHD3D

Provides easy interface to professional

TY-FB30DD3D Allows for direct connection to workstations running 3D applications.

■ 3D-Compatible Dual DVI-D Terminal Board:

3D Image Production Supported by the 3D Viewing Mode

The 3D images are separated and displayed as right and left images.

■ 3D Viewing Mode



Comparison



